

NCG US Small Cap Growth Strategy

The Fund

As of 31/12/2023

Dealing Frequency Daily Prospectus candoris.nl/us-small-cap-growth

Currency USD ISIN Code IE000TY23GV5
Type UCITS AUM USD 60.8 million

Benchmark US Small Cap Growth Index Management Fee 95 bps.

Portfolio Manager Next Century Growth Investors Bloomberg NCGUIUA

LLC.

NCG US Small Cap Growth Strategy

- Portfolio of the fastest growing and highest quality small cap companies in America.
- 1 team, 1 philosophy, 1 investment approach!
- · Concentrated, high active share, low turnover.
- Employee owned; investment team fully aligned with clients.

Why US Small Cap Growth?

- · Upside growth potential that is unmatched by larger companies.
- Large outperformance by active managers as universe is under-researched.

Why Next Century Growth for US Small Cap Growth?

- Strategy with 23 year track record in US Small Cap Growth investing
- Invest in the Mega Cap companies of the future, while they are still small.
- ESG fuly integrated in investment process

Who is Next Century Growth Investors?

Next Century Growth is an independent investment firm specializing in high growth equity portfolios. Based in Minneapolis, they have one simple goal: produce strong investment returns for our clients utilizing a disciplined, growth focused investment strategy. They are an independent and specialized investment firm owned by the portfolio managers who has delivered investment results for institutional clients since its inception in 1999.

Principal Investment Philosophy

NCG invests in fast growing small cap companies having the potential to become much larger companies during the holdings period. Key attributes NCG is looking for:

- Organic revenue growth substantially faster than the benchmark index
- Companies that are addressing growing, large markets
- Differentiated product offering allowing market disruption and leadership
- Strong, defendable competitive position
- Generally profitable and expanding margins even as they grow rapidly
- Proven management team that can articulate a clear growth strategy

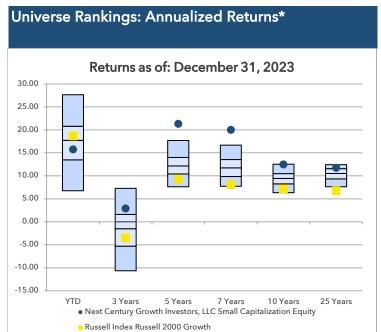
By investing in companies that have the potential to grow faster and more consistently than those in the benchmark, we believe that our portfolio will, over the long-term, perform better than the unmanaged index.

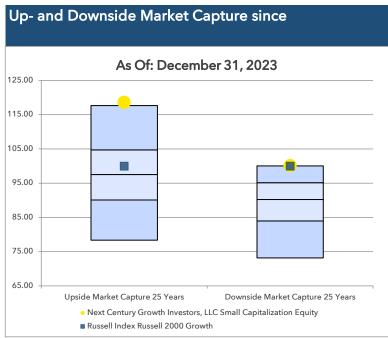


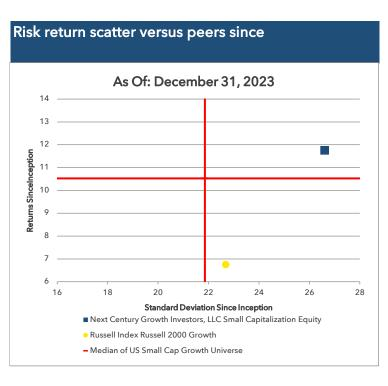


NCG US Small Cap Growth Strategy

Composite data since:







4.90 Alpha 1.08 Beta Std Dev 26.61 **UMC** 118.61 **DMC** 100.14 Information Ratio 0.48 Tracking Error 10.54 **Sharpe Ratio** 0.37

FOR INVESTMENT PROFESSIONAL USE ONLY

Disclaimer

This is a marketing communication. This is not a contractually binding document. Please refer to the prospectus of the UCITS and to the KIID and do not base any final investment on this communication alone. A copy of the prospectus and the KIID will be available on https://candoris.nl/ or requested via candoris@candoris.nl. These investments are investments in a fund and not in a given underlying asset.

This information is proprietary and cannot be reproduced or distributed. Certain information may be received from sources Candoris B.V. considers reliable; Candoris B.V. does not represent that such information is accurate or complete. Certain statements contained herein may constitute "projections," "forecasts" and other "forward-looking statements" which do not reflect actual results and are based primarily upon applying retroactively a hypothetical set of assumptions to certain historical financial data. Actual results, performance or events may differ materially from those in such statements. Any opinions, projections, forecasts and forward-looking statements presented herein are valid only as of the date of this document and are subject to change. Nothing contained herein should be construed as (i) an offer to buy any security or (ii) a recommendation as to the advisability of investing in, purchasing or selling any security. Candoris B.V. assumes no obligation to update any forward-looking information.

Past performance is no guarantee of future results.



^{*} Source: eVestment, data as of 31/12/2023, gross of fees